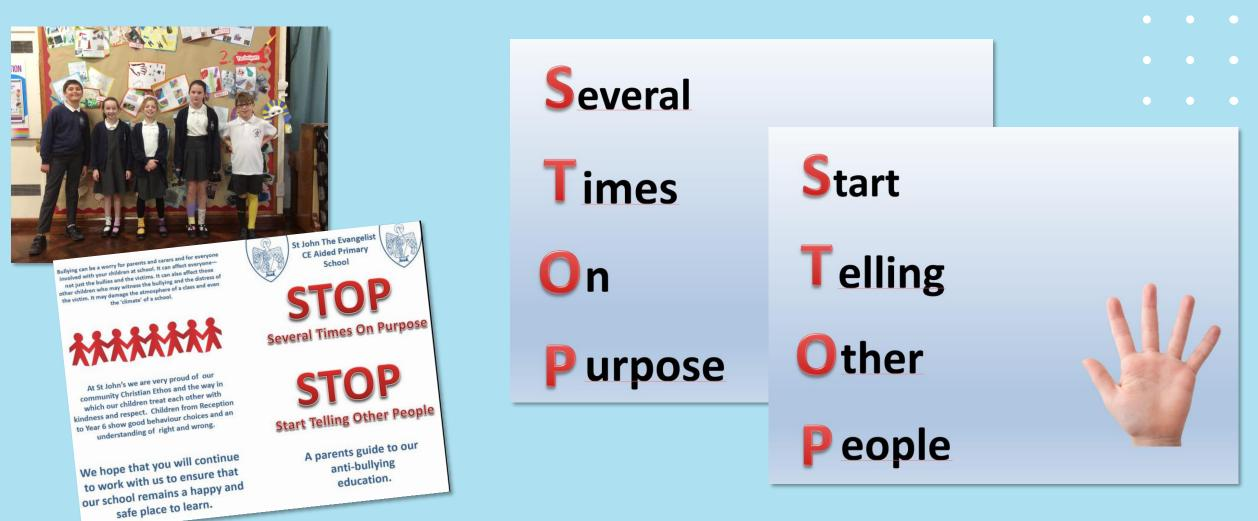
# SUPER SAFEGUARDING NEWSLETTER

December 2022

This bumper edition of the children's newsletter shares some of the great work carried out across our schools in Cheshire East last term and provides some ideas that the pupil safeguarding groups could look at in school.



## ST JOHN THE EVANGELIST CHURCH OF ENGLAND PRIMARY SCHOOL

St John the Evangelist have taken part in odd socks week and have reintroduced the STOP system in school. They have also produced a presentation and a leaflet for parents which has given them a common language when talking about friendship issues.

## ST MARY'S CATHOLIC PRIMARY SCHOOL AND NURSERY, CREWE

On Tuesday 8<sup>th</sup> November 2022, St. Mary's Catholic Primary School hosted an Online Safety meeting for Parents ran by PSCO Mandy Simpson from Cheshire Police. It was aimed at helping parents keep their children safe in this ever changing digital world. During the session parents learnt about apps that are suitable for children, tools to talk to children about online safety, legislation around images and some great websites to help keep children safe. Parents found the meeting very useful and St. Mary's received lots of positive feedback.




On the 11<sup>th</sup> October 2022, St. Mary's welcomed PC Tim Clarke and PCSO Lizzie Jolley from Shavington, Rope, Willaston and Wistaston Police to school. They led an assembly to Year 5 and 6 pupils about online safety. The children received lots of valuable information that they could apply at school and at home when using laptops, computers and mobile phones. The children also had the opportunity to take part in online safety group workshops. The children worked incredibly hard to discuss and feedback various online scenarios and most importantly talk about the actions they would take in order to stay safe.



On Thursday 10<sup>th</sup> November 2022, Year 6 pupils took part in workshops led by the NHS. They learnt about the importance of 'Speaking out!' about different forms of abuse. All the children showed a mature and sensible attitude throughout the sessions. Thank you to Mike, Danielle and Lynsey from the NSPCC. The children at St. Mary's thoroughly enjoyed the sessions.

St. Mary's staff were thrilled with the feedback they received, "Dear Mrs Wright, you have excellent safeguarding protocols in school, and it was an absolute pleasure to deliver to your children today. Thank you all for making us feel so welcome"





**To launch Anti-Bullying** week, Wincle's Safety Committee held an assembly introducing the theme of 'Reach out'. They discussed what bullying is and how to work together to ensure that it doesn't happen at the school. The pupils went to school with odd socks on to identify the fact that everyone is different and should be treated the same.





# WINCLE C OF E PRIMARY SCHOOL

## HOLMES CHAPEL PRIMARY SCHOOL

## Holmes Chapel Primary School Safety Squaddies



As part of anti-bullying week, our Safety Squaddies helped to spread the message "Reach out". With the daily demands in our lives, we may sometimes feel stressed, worried, or even sad. These emotions are commonly experienced by all of us, and we are not alone in facing them. When we feel overwhelmed, we can always Reach Out. In Year 6, we each decorated a hand and on each of the fingers and thumb, we wrote the names of 5 people we trust and can 'Reach Out' and talk to should we need to.

## SANDBACH HIGH SCHOOL & SIXTH FORM COLLEGE







Sandbach High School have been doing a lot of work around Anti-Bullying including:

- An Anti-Bullying assembly to all students which in parts was led by the Diana Award Anti-Bullying Ambassadors
- A range of tutor group activities across all of Key Stages 3, 4 and 5
- Odd socks day on Monday 14<sup>th</sup> November, which the whole school engaged in
- Students and staff have also been signing the 'Stamp it Out' Charter



## THE BERKELEY ACADEMY

The Safeguarding Champions created an Anti-Bullying Week PowerPoint to share with KS1 and KS2 during their key stage assemblies and another with a poster that they independently designed.

Other Safeguarding Champions have been putting up posters around the school to promote this year's Anti-Bullying theme 'Reach Out'.

Finally, Year 3 designed their own odd socks.







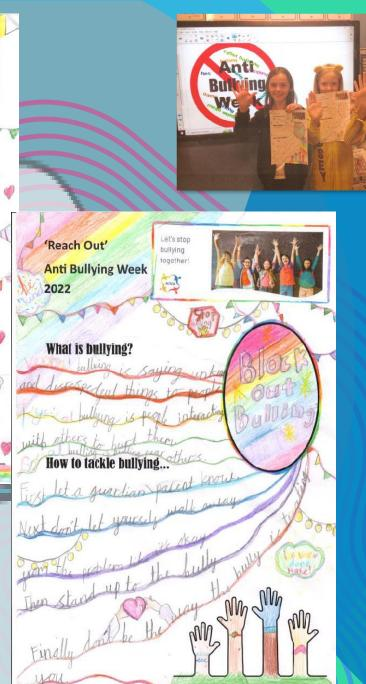



 $\bullet \bullet \bullet \bullet \bullet$ 

## ST MARY'S CATHOLIC PRIMARY SCHOOL, MIDDLEWICH

# MABLINS LANE PRIMARY SCHOOL

The children completed lots of work during anti-bullying week. KS1 children looked at friendly and unfriendly actions and KS2 looked at 'What is bullying?' and 'How to tackle bullying.'





## CHRIST THE KING PRIMARY SCHOOL

Christ the King Primary School carried out lots of different activities during anti-bullying week.

#### Anti- Bullying Week at Christ the King

Every day at Christ the King we celebrate the fact that we are all unique. During Anti-Bullying week the whole school joined together to celebrate our differences by wearing odd socks.

Wearing odd socks helped the children to recognise that we are all different and that it is okay to be themselves and accept others differences, whatever they may be.

We invited our parents into school for an assembly and later in class the children designed their own odd socks and talked about how to be a good friend, being kind to each other, who we would have in our team if we needed to talk to someone and what makes a good friend.



Reception & Year 1 talked about "We are all special"



Year 2 & 3 designed their own odd socks



Year 4 & 5 talked about "Who is in your "team" when you need to talk?




Year 6 looked at 'The ingredients of a good friend'

## ALSAGER HIGHFIELDS PRIMARY SCHOOL

**The Junior Safeguarding** Team plan to complete a perimeter safety walk with their site supervisor. The Y5 and Y6 representatives have been invited to the Junior Safeguarding conference in March at the High School, where 7 local schools get together and discuss and develop their safeguarding work across their schools.

The local PSCO met with the Junior Safeguarding Team and talked to them about keeping safe as well as judging the road safety competition.







# MACCLESFIELD ACADEMY

The Macclesfield Academy have 'Wellbeing Ambassadors' who can be identified by their purple ties.

On World Kindness Day (14<sup>th</sup> Nov) all teachers were given smiley face stickers, which were distributed out to students for any actions that made others smile/ showed kindness.

One of the Wellbeing Ambassadors wrote a 'Macclesfield Academy Wellbeing Newsletter' for Autumn 2022, promoting Mental Health and reflecting on successful events in relation to mental health and wellbeing.

The Wellbeing Ambassadors have also put together a wellbeing, mental health and anti-bullying noticeboard, which is located in the central corridor for all to access.

WELCOME BACK

To begin with, we hope you all have had a nice half-term break. Now that we are back and ready for another half-term at The Macclesfield Academy, the Mental Health Ambassadors would like to share with what we did in the last academic year. Our team of students was put together last year and we work alongside some of the amazing As we go into the new term we are looking for new people to join our team. We will be covering anti-bullying as well as mental health. Please speak to Miss. Jerome or Mrs. Holt or a member of our mental health team for any questions or information on how to apply to join us. Everyone is welcome

Mental Health Ambassador

#### Mental Health Day

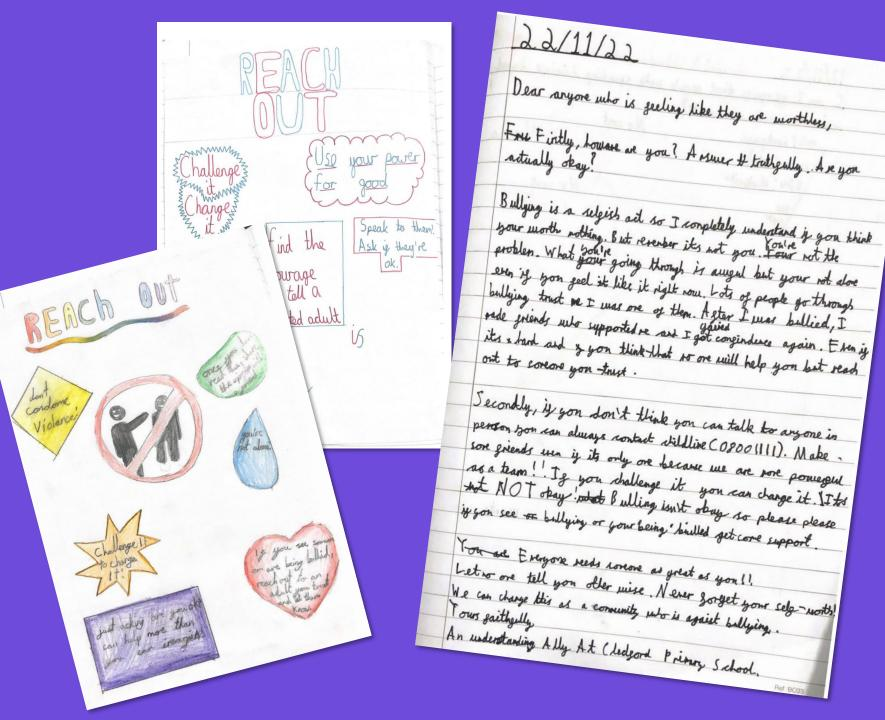
In March, the Macclesfield Academy hosted a 'Mental Health Day' to raise awareness. Students wore full uniform but were given the optio to wear one item of green. This is because the colour green is known to represent awareness of Mental Health and Wellbeing. It was great to see so many students taking part

During this time, we also handed out some pocket-sized cards to form tutors to give to any students that may need them. The cards, as shown below, include a variety of helpful, informative and useful sites to help with several different situations

## CLEDFORD PRIMARY SCHOOL

Cledford Primary School had a whole school assembly on the topic of anti-bullying. Year 6 then discussed how support can be offered to those in need and how they can help them to 'Reach Out.'

Year 6 children wrote letters of support and created posters to display in school to help others reach out.



## SAFEGUARDING SQUAD NEWSLETTER OCTOBER 2022

Welcome to the second edition of our WCLA Safeguarding Squad Newsletter, we are committed to helping you stay safe during the Autumn Season! We have thought about some issues that you may have, and we have some ideas that will help you!

## Children's Safety on Bonfire Night!

We want all children to have a safe and enjoyable bonfire night and there are lots of safety messages we can give them and share with parents to promote personal safety. Most accidents happen at parties rather than events, so you could ask parents what their plans for bonfire night are and give them some information about locally organised events.



HAPPY TIME!

Bonfires - indeed any fires are dangerous – children can see the dancing flames and feel warm standing near fires, and we might not recognise the danger from spitting wood or coal. Think about the

most importantly, have fun!

Fireworks are hot - and fun but best observed distance! Make some sparklers with breadstic dipped in chocolate and covered in sprinkles -

everyone that the real sparklers they might be given to hold are very hot Parties are happy times – but we must remember not to talk to strangers. Ev should know what to say if they are approached by someone they don't know younger children might be taught at pre-school or nursery to shout for help, might say 'stranger no' while putting up their hand – older children might lea school to ask for a 'special password' before running away.

#### Conkers!

and remember to never try and touch the flar The Horse Chestnut is a tree which produces the Always make sure that a grown-up is with you conkers that children like to play with, and even collect. Conkers themselves are mildly toxic and can cause a tummy upset. Conkers should not be confused with the rather similar looking edible chestnuts! It is important to remember not to eat anything that we might find when we are out walking and do not touch anything you are unsure of, especially if it is red!

- Other poisonous plants to be aware of:
  - Holly evergreen bushes with spiny leaves. The red berries can cause Ivy – evergreen climbing shrubs with small flowers and black berries. A
  - parts can cause stomach upsets and skin contact with foliage can irrit? Rhubarb – The leaves are highly toxic whereas the stems are complet
  - Rhododendron The whole plant is toxic and can cause stomach up
  - and even difficulty breathing and comas if ingested.

## WISTASTON CHURCH LANE ACADEMY

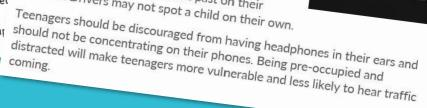
Wistaston Church Lane Academy have a children's safeguarding group called the 'Safeguarding Squad.' Here are some extracts from their half termly newsletter.



Keeping Children Safe in the Dark As the clocks go back and the nights draw in, follow our simple steps to stay

Visibility is key here. Everybody needs to be seen, not just by motorists and cyclists, but by other pedestrians. It is vital that children should have good road safety basics from an early age. It is unsafe for young children to run ahead from their accompanying adult, or to whizz past on their

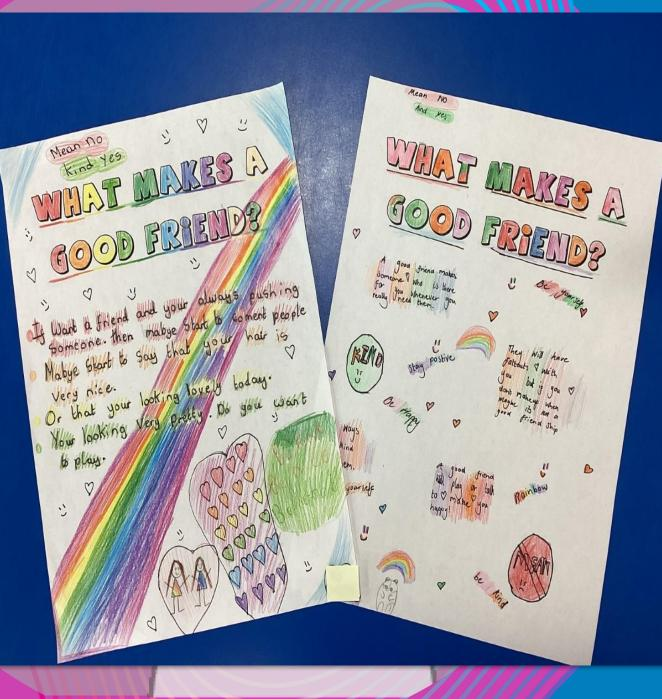
scooters. Drivers may not spot a child on their own.





At Shavington Primary School the Year 4 children have been exploring what it means to be a good friend.

SHAVINGTON PRIMARY SCHOOL



## EGERTON PRIMARY SCHOOL

Two members of Egerton staff have completed Monkey Bob Training. This has been used to support in EYFS and Key Stage One.

The children have also been learning about the people who keep them safe.

The sessions were supported with pictures of staff, child line posters, emergency contact numbers, and emotional picture books.





## **ALSAGER SCHOOL**

Alsager School have recruited new anti-bullying ambassadors. They have worked with Sixth Formers (some of whom were ambassadors in lower school) to produce and deliver a presentation to forms during Anti-Bullying week.

Going forward, the ambassadors will be meeting regularly to raise awareness on bullying and how to report it and to liaise with the senior leadership team to highlight areas of concern to pupils.



# **SCHOLAR** GREEN **PRIMARY** & NURSERY SCHOOL

**The Scholar Green Safeguarding Council and E-Safety Ambassadors have** recently held two separate assemblies. One all about their visit to **Crucial Crewe and the other** during anti-bullying week.

face to face.

## WOODCOCKS' WELL C OF E PRIMARY SCHOOL

The Safeguarding Councilors at Woodcocks' Well C of E Primary School have been very busy with their Worry Monsters and "BURT" bags.

**Calming Corner** Each classroom has it's own calming corner, very own worry monster and a "BURT" bag. The bags were handmade and designed by Edward Allen and contain a dragon named BURT (Breath Understand Relax Think) and have lots of wonderful activities for when a little extra help is needed with emotions.

<u>Wellbeing Board</u> Each month the work the children have been doing is displayed along with guides to wellbeing and calendars to encourage gratitude, kindness and positive affirmations.



### Road Safety and Be Bright Be Seen

During Road Safety week there were many activities in school for the event. A display board was designed and in worship they encouraged children to take part by completing a puzzle, writing a poem or making a poster.

A big thank you to all of the schools who have contributed to this newsletter. Let us know what your Safeguarding Groups have been up recently.

We will put any articles and photographs in the next edition of the Super Safeguarding Newsletter.

Send articles and photographs to Sciesteameast@cheshireeast.gov.uk Ideas for safeguarding groups at school:

- Deliver an assembly about keeping safe during the cold winter months and the dark nights.
- Carry out safety display walk with an adult in school. Is there enough information for children and students about keeping safe? What posters are on display? Are they in the best place to be seen? Are there any posters or information that isn't on display that could be added?
- Ask a selection of children and students from each year group to name three things that they have learnt recently that help them to keep safe and three things that they would like to learn about more.
- Create your own school safeguarding newsletter, leaflet or page on the school website to inform other pupils and students about the work you have been doing in school to stay safe.

Produced by the Safeguarding Children in Education Settings (SCiES) Team at Cheshire East – December 2022.